GREEN LAKE TOWNSHIP EMERGENCY SERVICES

Month	Jan	Feb	Mar	Apr	May	June	July	Aug	Sept	Oct	Nov	Dec	TOTAL
2019 Total	36	48											**84**
2018 Total	59	53	36	40	71	56	78	66	45	57	40	52	**653**
2017 Total	27	22	30	38	47	51	61	58	52	65	49	42	**542**
MEDICAL CALLS													
2019 BLS CALLS	4	3											**7**
2019 BLS TP	3	2											**5**
2019 BLS NEG TP	0	1											**1**
2019 BLS CANCEL	0	0											**0**
2018 BLS CALLS	16	15	9	16	29	29	38	22	13	18	11	22	**238**
2017 BLS CALLS	10	11	9	7	17	25	18	18	15	20	19	18	**187**
2019 ALS CALLS	20	30											**50**
2019 ALS TP	17	22											**39**
2019 ALS NEG TP	2	7											**9**
2019 ALS CANCEL	0	1											**1**
2018 ALS CALLS	31	26	21	15	20	19	29	17	20	25	18	19	**260**
2017 ALS CALLS	11	5	11	19	21	14	26	26	23	36	19	16	**227**
2019 Multiple Runs	0	5											**5**
2018 Multiple Runs	1	5	1	2	1	2	6	3	1	0	1	5	**28**
2017 Multiple Runs	0	0	0	0	4	0	3	3	2	4	1	4	**20**
2019 Engine 4 MED	0	1											**1**
2019 BR 1 used	0	5											**5**
MUTUAL AID ASSIST / FIRE STANDBY													
2019 GLT ast Blair	1	3											**4**
2019 Blair ast GLT	0	0											**0**
2019 NF ast GLT	0	0											**0**
2019 GLT ast Benzie	0	0											**0**
2019 GLT ast Kingsley	0	1											**1**
2019 GLT ast Long Lk	0	0											**0**
2019 GLT ast Buckley	0	1											**1**
2019 Buckley ast GLT	0	0											**0**
2019 Building Fire	2	7											**9**
2019 Fire Alarms	2	2											**4**
2019 Fire Hazmat	0	1											**1**
2019 Fire Hazard	2	2											**4**
2019 Water/Ice Resc.	0	0											**0**
2019 Carbon Monoxide	1	2											**3**
2019 Illegal Burns	0	0											**0**
2019 Vehicle Fire	0	0											**0**
2019 Brush Fire	1	0											**1**
2019 Cancelled	3	1											**4**
2019 Lock Down Drills	1	0											**1**
2019 Fire 40-52	12	15											**27**

GREEN LAKE TOWNSHIP EMS

TYPE OF CALLS 2019

Month	Jan	Feb	Mar	Apr	May	June	July	Augus	Sept	Oct	Nov	Dec	Total
Abdominal Pain	0	0											**0**
Allergic Reaction	0	0											**0**
Altered Mental Status	0	3											**3**
Anxiety	0	0											**0**
Assault Victim	0	0											**0**
Bleeding	0	0											**0**
Burn	0	0											**0**
Cardiac Arrest	1	1											**2**
Chest Pain	7	5											**12**
Death	1	1											**2**
Diabetic	0	2											**2**
Difficulty Breathing	1	1											**2**
Difficulty Swallowing	0	0											**0**
Dizziness	1	0											**1**
Drowning	0	0											**0**
ETOH	0	1											**1**
Heat Stroke	0	0											**0**
Headache	0	2											**2**
Hypertension	0	0											**0**
Hypotensive	0	0											**0**
Injury/Broken bones	0	2											**2**
Labor / OB	0	0											**0**
Laceration	0	0											**0**
Lift Assist / Fall	0	2											**2**
Lock Down Drills	1	0											**0**
Med Alarm Activation	0	0											**0**
Missing Person	0	0											**0**
Overdose	1	1											**2**
Pain	3	2											**5**
PI	2	1											**3**
Seizure	3	0											**3**
Sick Person	1	3											**4**
Stroke	1	2											**3**
Suicide Attempt	1	0											**1**
Syncope	0	0											**0**
Training/Extrication	0	0											**0**
Water Rescue	0	0											**0**
Weakness	0	1											**1**
Welfare Check	0	0											**0**
Unconsious	0	2											**2**
Unresponsive	0	0											**0**
Unknown	0	1											**1**
Interlochen Concerts	0	0											**0**
Fire / EMS Standby	12	15											**27**

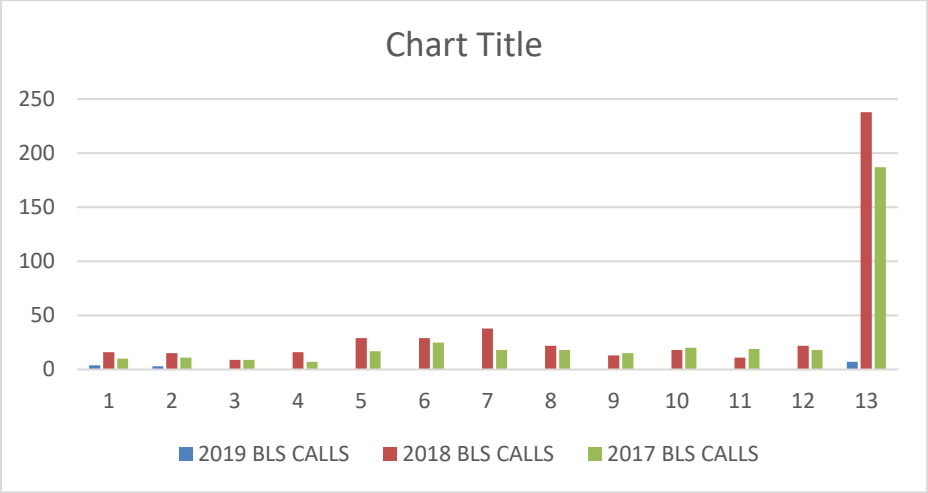
Chart Title
250
200
150
100
50
0
1
2
3
4
5
6
7
8
9
10
11
12
13
2019 BLS CALLS
2018 BLS CALLS
2017 BLS CALLS

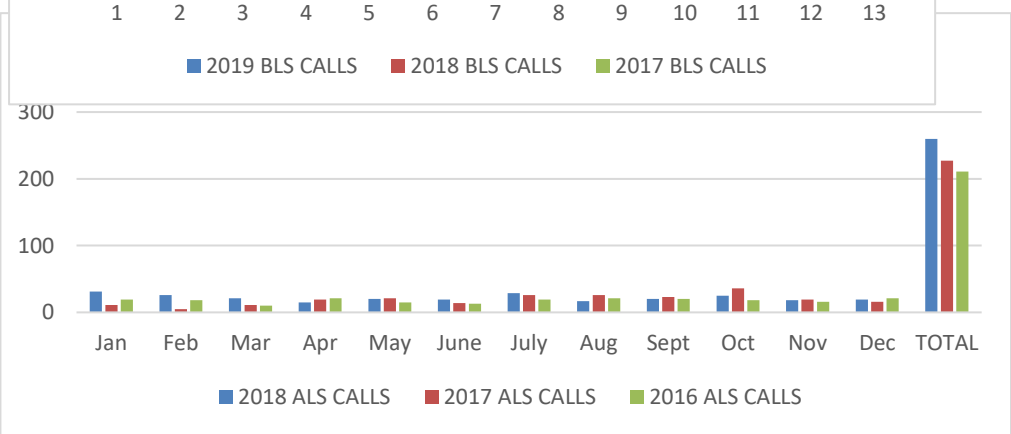
300
200
100
0
Jan
Feb
Mar
Apr
May
June
July
Aug
Sept
Oct
Nov
Dec
TOTAL
2018 ALS CALLS
2017 ALS CALLS
2016 ALS CALLS

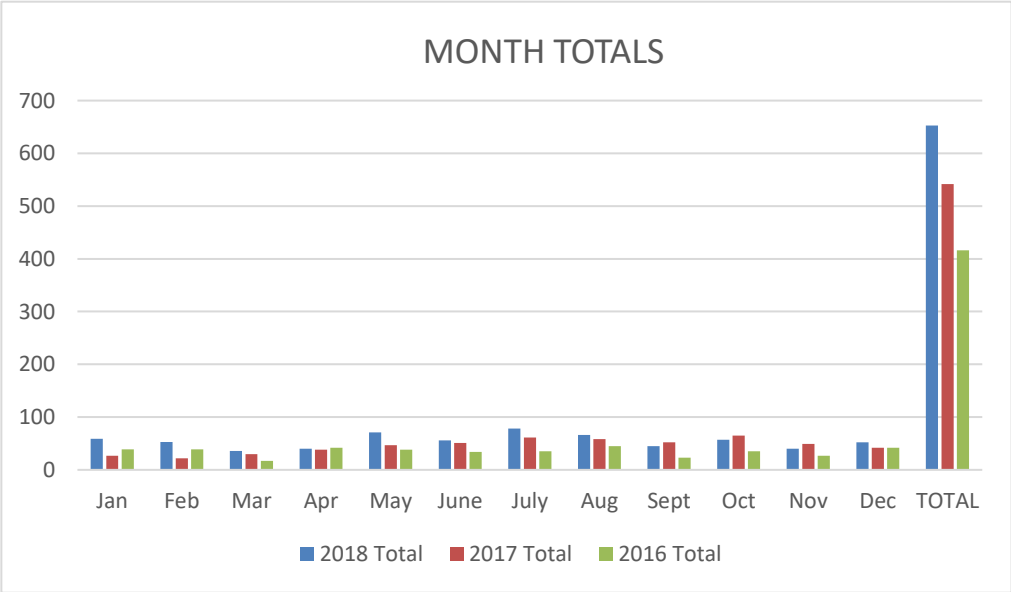
MONTH TOTALS
700
600
500
400
300
200
100
0
Jan
Feb
Mar
Apr
May
June
July
Aug
Sept
Oct
Nov
Dec
TOTAL
2018 Total
2017 Total
2016 Total